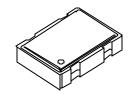


Pletronicy Inc.

19013 36th Ave. West • Suite H • Lynnwood, WA 98036, USA

SM7700H SERIES

- CMOS COMPATIBLE WITH TRI-STATE OUTPUT
- SURFACE MOUNT OSCILLATORS IN CERAMIC PACKAGE (7x5x1.9 mm)



STANDARD SPECIFICATIONS:

Frequency Range	1.500 MHz – 69.999 MHz			
Trequency Name	(Consult factory for specific available frequencies)			
Frequency Stability over Operating	\pm 50 PPM is standard, but \pm 25 PPM is also available for			
Temperature Range	certain frequencies.			
Operating Temperature Range	0 - 70°C is standard, but can be extended to -40 to +85°C for			
	certain frequencies			
Operable Supply Voltage (Vcc)	5 Volt \pm 10% is standard, but 3.3 Volt \pm 10% also available			
Symmetry (Duty Cycle)	40/60 - 60/40% is standard, but 45/55% symmetry at 50% of Vcc			
(See next page for definition.)	is also available.			
Input Current (Icc) & Rise & Fall Time	Depends on frequency and output load. See next page.			
(Tr & Tf) & Jitter	Depends of frequency and output load. Oee flext page.			
Logic "1" & Logic "0" (See next page)	90% of Vcc MIN.; 10% of Vcc MAX.			
Output Load	15 pF is standard. Contact factory for heavier loads.			
	Normal output when pin #1 is open (no connection);			
Tri-state Output	Normal output when pin #1 is at logic "1";			
	High-Impedance Output when pin #1 is at logic "0".			
Packaging (see page R1, Figure 4)	16 mm tape, 178 mm, 254 mm or 330 mm reel: 1000 parts per reel.			
rackaging (see page K1, Figure 4)	For quantities <250: 100 parts per tray			

PART NUMBERING GUIDE:

- The Pletronics part number for an SM7700H series oscillator consists of the following 3 elements:
 - 1. Overall Frequency Stability over Operating Temperature Range:

SM77 $\underline{45}$ H: \pm 50 PPM; SM7744H: \pm 25 PPM

2. Optional Alphabet Designator for Special Requirement:

SM7745HY: standard specifications;

SM7745H \underline{E} : operating temperature range of -40 to +85°C; SM7745H \underline{S} : 45/55% symmetry at 50% of Vcc (CMOS);

SM7745H \underline{V} : operates at Vcc = 3.3V

(There are other alphabet designators not listed here.)

3. Frequency of Operation in MHz

EXAMPLES: SM7745HV-50.000 MHz; SM7745HE-10.000 MHz; SM7744HY-50.000 MHz

When customer's requirements are non-standard, a special engineering part number will be assigned.

(continued)

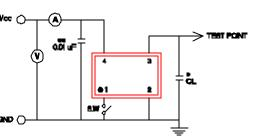
Telephone: (425) 776-1880, Fax: (425) 776-2760, e-mail: ple-sales@pletronics.com

SM7700H SERIES

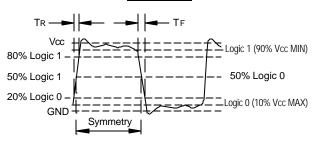
Input Current (Icc), Rise and Fall time with 15pF Load & Jitter

Frequency Range (MHz)	Icc (mA)		Tr & Tf (nS)		Period Jitter RMS Values * contact factory	
(IVII-12)	Typical	Maximum	Typical	Maximum	Typical	Maximum
1.500 - 10.999	5.0	10.0	4.0	5.0	*	*
11.000 - 23.999	10.0	15.0	4.0	5.0	*	*
24.000 - 29.999	15.0	20.0	3.0	5.0	*	*
30.000 - 45.999	20.0	30.0	3.0	5.0	*	*
46.000 - 69.999	37.0	45.0	3.5	4.5	*	*

Recommended Test Circuit with CMOS Load

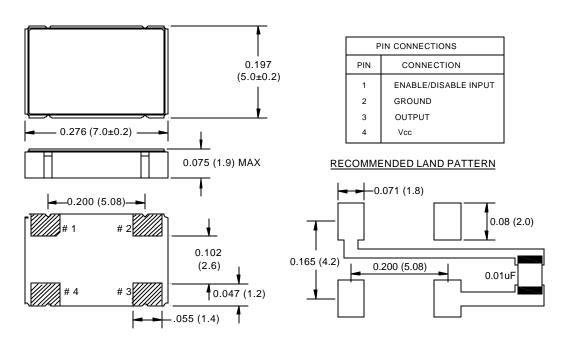


Waveform



- * CL (Capacitive Load): Includes the input capacitance of oscilloscope.
- ** 0.01μF **external** by-pass filter is recommended.

Package Outline (NOT TO SCALE):



INCHES (MILLIMETERS)

October 2000